

WHY BELGARD®?

Our purpose is to make outside your kind of beautiful. This goes beyond turning creativity and craftsmanship into lasting outdoor spaces. It means bringing your vision to life, together. Because with Belgard, you get more than just beautiful products, you get a partner to help you every step of the way.

INSPIRATION. Ignite your creativity with our online visualizer tool—designed to help you explore and experiment with different styles and design principles.

Visit: Belgard.com/Seeit

EXPERTISE. Our network of Belgard Authorized Contractors are ICPI* trained and must pass specific Belgard requirements to deliver superior craftsmanship, ensuring your outdoor space features only the most contemporary work.

*Interlocking Concrete Pavement Institute

Find a contractor: Belgard.com/Locator

PEACE OF MIND. Not only do we stand behind our products with a lifetime limited warranty, but Belgard is also the only hardscapes company backed by the Good Housekeeping Seal for quality and assurance.

Visit: Belgard.com/GHseal and Belgard.com/Warranty

FLEXIBILITY. We offer same-as-cash financing options and payment plans to help you realize your vision on your budget. Belgard Preferred Payment is available through select Belgard Authorized Contractors and Dealers.

Visit: Belgard.com/BPP










Table of Contents

NEW & INNOVATIVE PRODUCTS
INSPIRATION
PAVERS4
PERMEABLE PAVERS7
PORCELAIN PAVERS8
WALLS10
COPING, CURBING & EDGERS11
BORDERS & BANDING 12
OUTDOOR KITCHENS & FIRE FEATURES12
TECHNISEAL PRODUCTS13
UNDERSTANDING THE PROCESS144
ABOUT US152

Start Dreaming

Belgard® is a place where the outdoors is always beautiful. Where the smiles never stop. Since 1995, our locally made and nationally backed products have transformed thousands of properties across North America.



Noon (For full product details, see page 90) Daylight

NOON, MIRAGE® PRODUCT

With the appearance of reclaimed wood, the Noon family of porcelain pavers truly brings the inside to the outdoor living space. Available in four colors and two plank sizes, Noon is available to be mixed and matched to create a distinctive outdoor environment.

MEGA-LIBRE®

Mega-Libre offers the irregular edges and natural looking profile of flagstone without the need for cutting. With its dimpled surface and unique color blends, Mega-Libre is the perfect stone for no detectable pattern.



Mega-Libre
(For full product details, see page 66)
Victorian



MELVILLE™ PLANK

Melville Plank has a modern and contemporary look, featuring smooth textures and clean lines. The new plank system offers design flexibility due to the multiple modular sizes. The plank offering is available in two widths to provide a varied, yet fashionable, appearance.

Melville Plank (For full product details, see page 68) Montecito





Moduline Slab Pavers (For full product details, see page 70)

Belair Wall 2.0 (For full product details, see page 106) **Toscana**

MODULINE SLAB® PAVERS (SHOWN ABOVE LEFT)

Belgard's Moduline Slab pavers were developed to create the ultimate in pattern versatility. All units are based on imperial 3-inch or 4-inch dimensional increments and have a raster / footprint that is exactly as specified, allowing all series pieces to fit together as intended. Add to this the various aesthetic elements - including colors and textures - that are available to create unique patterns, accents, highlights and borders, and the possibilities are truly endless.

BELAIR® WALL 2.0 (SHOWN ABOVE RIGHT)


Featuring a classic hand-cut stone appearance, the BelAir 2.0 wall system provides elegance for any setting. BelAir 2.0 is ideal for both retaining and free-standing walls. Now featuring finished end units for caps and walls to allow for a better aesthetic appearance.

WESTON FIRE PIT KIT

The flexibility of Weston Stone is unmatched. Its natural stone appearance allows for a wide range of applications and design options. This double-sided wall is the ideal choice for fire pits. The kit is available in square and circle configurations.



Weston Fire Pit Kit (For full product details, see page 130) Toscana



MELVILLE™ CURB

Melville curb is the perfect compliment for any edging or delineation purpose. Melville curb is the perfect complement for oversized slabs and pavers. With its unique length and sleek design, it gives your outdoor landscaping an elegant and modern look



Melville Curb (For full product details, see page 120)





Patios








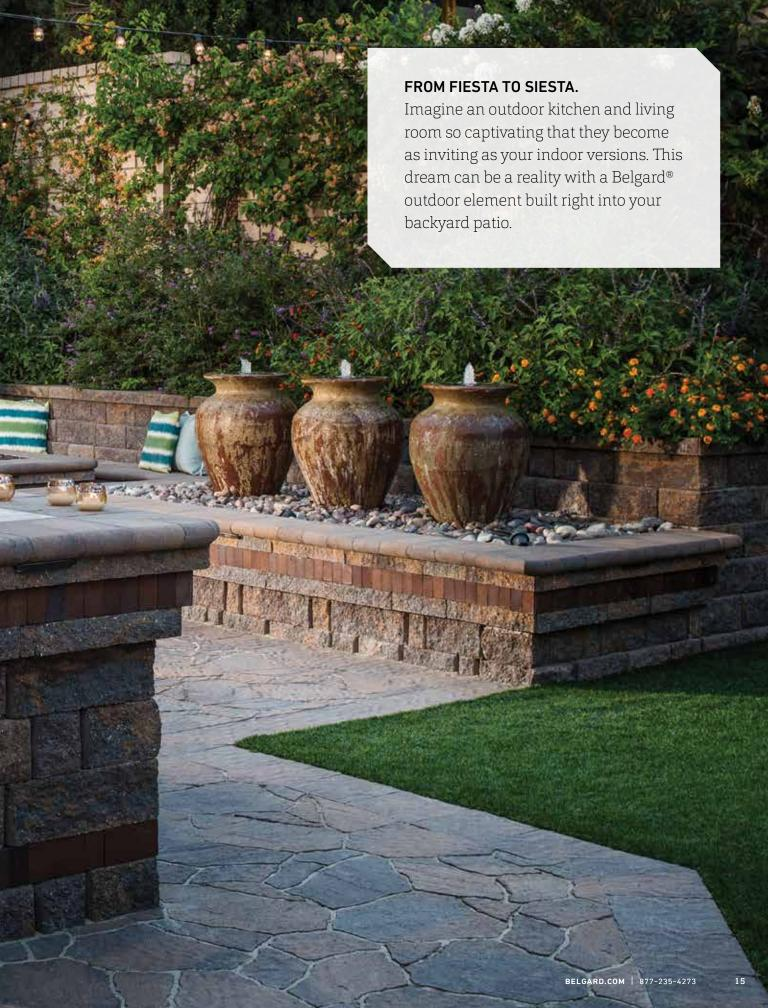
















Outdoor Kitchens & Fire Features





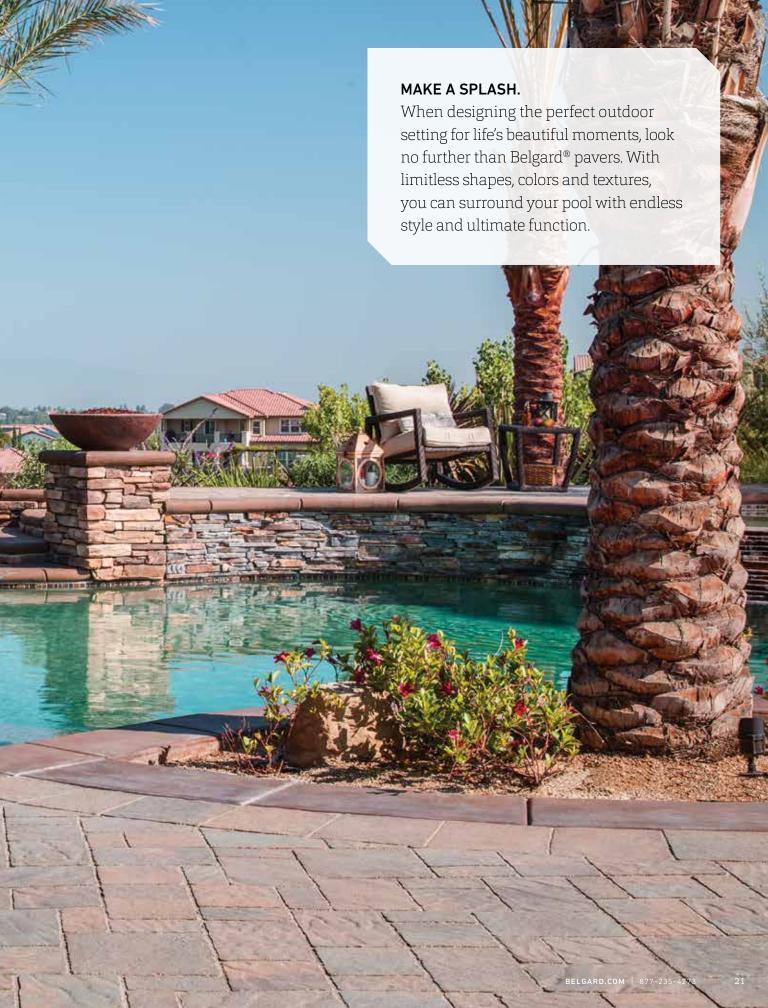













Pool Decks







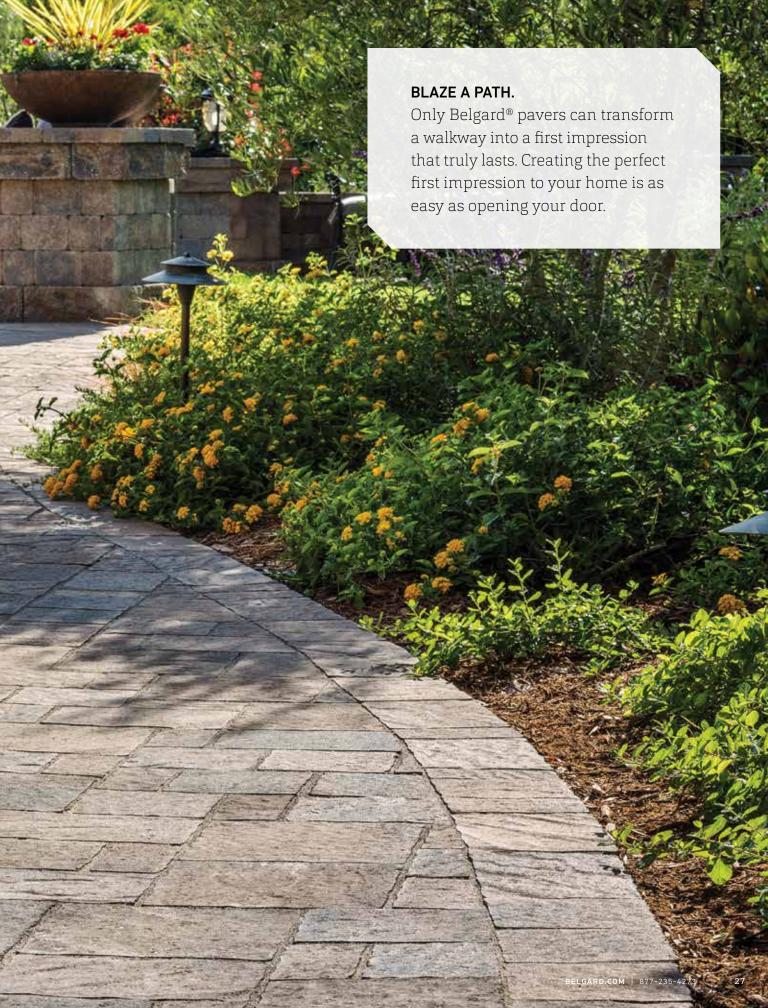














Walkways












Driveways

















Freestanding Walls & Retaining Walls

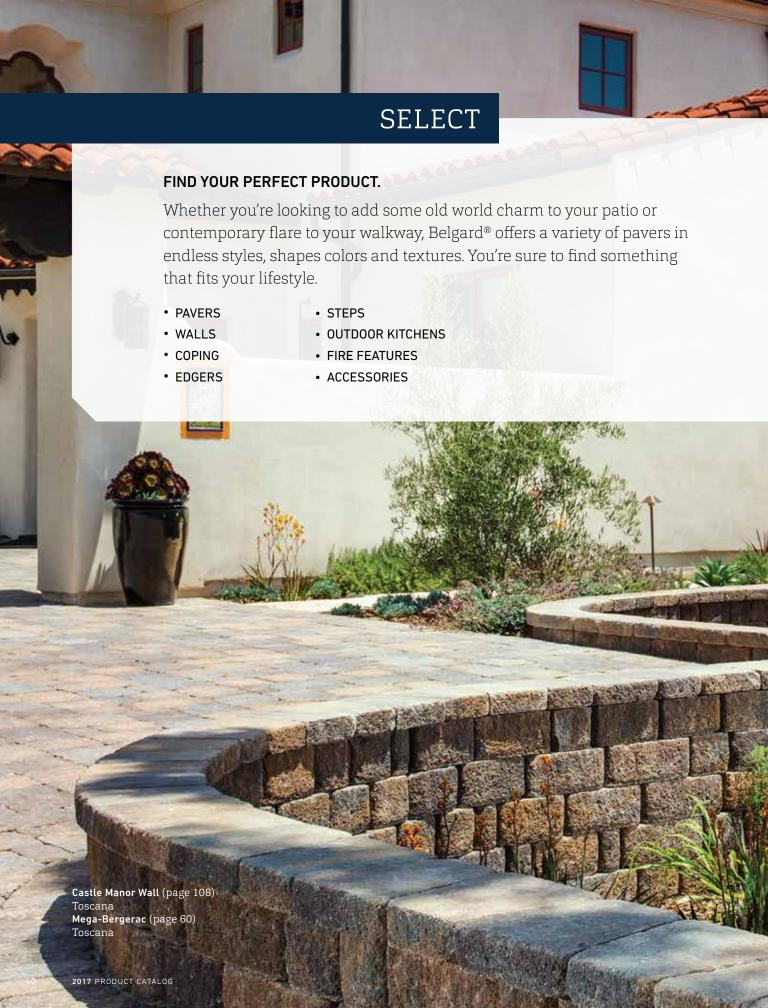


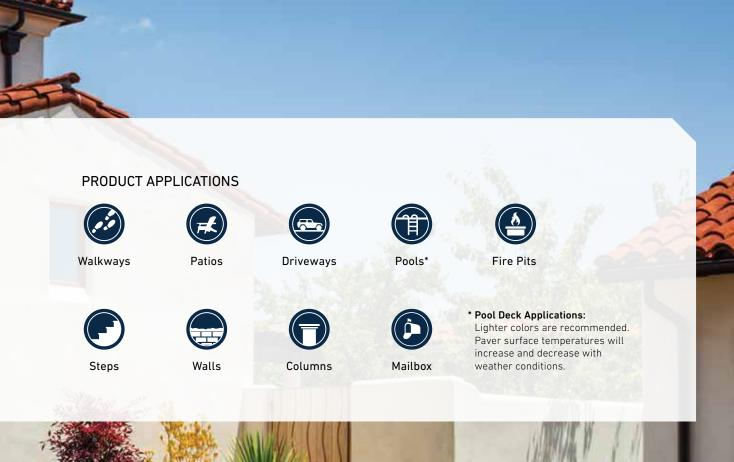


















Pave the Way to Perfection.

Capture old-world charm or communicate contemporary flair Belgard® pavers are strong, durable and eco-friendly, helping you create a lasting outdoor personality.

	Avalon Slate	44
	Cambridge Cobble® & Cambridge Cobble® Circle	46
	Catalina Grana®	48
	Dublin Cobble® & Dublin Cobble® Circle	50
	Holland Stone	52
	Lafitt® Grana Slab	54
	Lafitt® Rustic Slab	56
	Mega-Arbel® & Mega-Arbel® Patio Slab	58
	Mega-Bergerac®	60
	Mega-Lafitt® Grana	62
	Mega-Lafitt® Slate	64
NEW!	Mega-Libre®	66
NEW!	Melville™ Plank	68
NEW!	Moduline Series®	70
	Old World Paver™	72
	Urbana® Stone	74



AVALON SLATE

PAVER

APPLICATIONS









AVAILABLE COLORS



Bella



Elk Mountain



Montecito



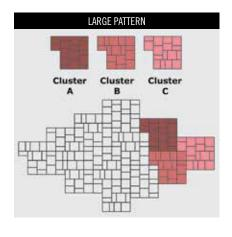
Victorian

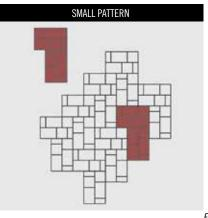


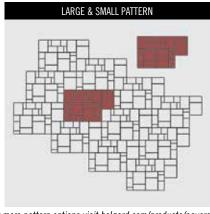
Toscana

Also available in Baja beginning Fall 2017.

LAYING PATTERNS







For more pattern options visit belgard.com/products/pavers

AVALON SLATE 3-PIECE SMALL	PIECES / PALLET	SQFT / PALLET
6 x 3 x 2 3/8	160	-
6 x 6 x 2 3/8	160	-
6 x 9 x 2 3/8	160	-
Total	480	120

AVALON SLATE 3-PIECE LARGE	PIECES / PALLET	SQFT / PALLET
12 x 6 x 2 ¾	60	-
12 x 9 x 2 ¾	40	-
12 x 12 x 2 ¾	60	-
Total	160	120

ı	AVALON SLATE	PIECES /	SQFT /
	6X9 BORDER	PALLET	PALLET
	6 x 9 x 2 ¾	300	112

SHAPES & SIZES

3-PIECE SMALL



6 x 3 x 2 3/8



6 x 6 x 2 3/8



3-PIECE LARGE



12 x 6 x 2 3



12 x 9 x 2 3/8



12 x 12 x 2 3/8



6 x 9 x 2 3/8



CAMBRIDGE COBBLE® & CAMBRIDGE COBBLE® CIRCLE

APPLICATIONS










PAVER

AVAILABLE COLORS







Montecito




Toscana





Victorian

Also available in Autumn beginning

LAYING PATTERNS







For more pattern options visit belgard.com/products/pavers

CAMBRIDGE COBBLE SQUARE	PIECES / PALLET	SQFT / PALLET
6 x 6 x 2 % (60MM)	480	120
6 x 6 x 3 1/8 (80MM)*	384	96

CAMBRIDGE COBBLE RECTANGLE	PIECES / PALLET	SQFT / PALLET
6 x 9 x 2 ¾ (60MM)	300	112
6 x 9 x 3 1/8 (80MM)*	240	90

LARGE RECTANGLE	PALLET	PALLET
9 x 12 x 2 % (60MM)	150	120
CAMBRIDGE COBBLE CIRCLE KIT (60MM)	PIECES / PALLET	SQFT / PALLET
6 x variable x 2 3/8	-	78.5

SHAPES & SIZES

SQUARE 60MM & 80MM*



RECTANGLE 60MM & 80MM*

 $6 \times 9 \times 2 \%$ $6 \times 9 \times 3 \, \frac{1}{8}$

LARGE RECTANGLE 60MM




 $9 \times 12 \times 2 \%$

CIRCLE KIT 60MM



6 x variable x 2 3/8

^{*80}MM has limited availability. Please contact your local rep for information.



CATALINA GRANA®

PAVER

APPLICATIONS









AVAILABLE COLORS



Avignon



Bella



Montecito



Rio



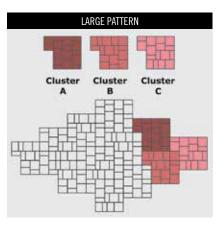
Toscana

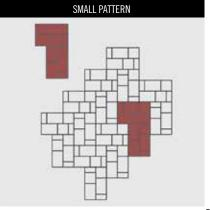


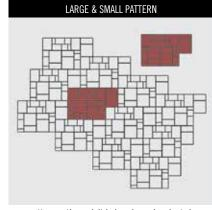
Victorian

Also available in Autumn, Baja & Charleston beginning Fall 2017.

LAYING PATTERNS







For more pattern options visit belgard.com/products/pavers

CATALINA GRANA 3-PIECE SMALL	PIECES / PALLET	SQFT / PALLET
3 x 6 x 2 3/8	160	-
6 x 6 x 2 3/8	160	-
6 x 96 x 2 3/8	160	-
Total	480	120

CATALINA GRANA 3-PIECE LARGE	PIECES / PALLET	SQFT / PALLET
6 x 12 x 2 ¾	60	-
9 x 12 x 2 ¾	40	-
12 x 12 x 2 ¾	60	-
Total	160	120

CATALINA GRANA	PIECES /	SQFT /
6X9 BORDER	PALLET	PALLET
6 x 9 x 2 3/s	300	112

SHAPES & SIZES

3-PIECE SMALL



 $3 \times 6 \times 2 \frac{3}{8}$



 $6 \times 6 \times 2 \frac{3}{8}$



6 x 9 x 2 3/8

3-PIECE LARGE



6 x 12 x 2 3/8



9 x 12 x 2 3/8



12 x 12 x 2 3/8





6 x 9 x 2 3/8



DUBLIN COBBLE® & DUBLIN COBBLE® CIRCLE

APPLICATIONS










PAVER

AVAILABLE COLORS







Montecito



Toscana



Victorian

DUBLIN COBBLE 3-PIECE MODULAR	PIECES / PALLET	SQFT / PALLET
3 x 6 x 2 3/8	160	=
6 x 6 x 2 3/8	160	-
6 x 9 x 2 3/8	160	=
Total	480	106
Total	480	106

DUBLIN COBBLE	PIECES /	SQFT /
LARGE SQUARE	PALLET	PALLET
9 x 9 x 2 ¾	200	

DUBLIN COBBLE CIRCLE KIT (60MM)	PIECES / PALLET	SQFT / PALLET
5 % x variable x 2 % 1 qty. 10'6" circle OR 2 qty. 7'10" circles	-	99

SHAPES & SIZES

3-PIECE MODULAR







6 x 6 x 2 3/8



6 x 9 x 2 3/8



CIRCLE KIT








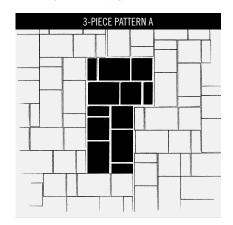


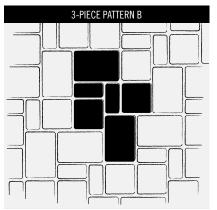


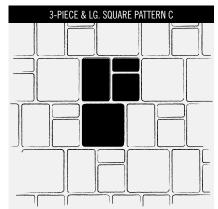
5~% x variable x 2 %



LAYING PATTERNS







For more pattern options visit belgard.com/products/pavers

HOLLAND STONE

PAVER

APPLICATIONS









AVAILABLE COLORS






Bella

Toscana

LAYING PATTERNS







For more pattern options visit belgard.com/products/pavers

HOLLAND STONE	PIECES / PALLET	SQFT / PALLET
4 x 8 x 2 % (60MM)	540	120
4 x 8 x 3 % (80MM)	432	96

SHAPES & SIZES

HOLLAND STONE 60MM



4 x 8 x 2 %

HOLLAND STONE 80MM*



 $4 \times 8 \times 3 \frac{1}{8}$

^{*80}mm has limited availability. Please contact your local rep for information.



LAFITT® GRANA SLAB

PAVER

APPLICATIONS







AVAILABLE COLORS



Bella



Montecito



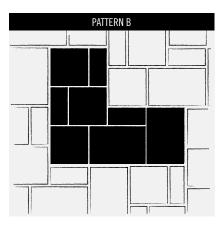
Toscana

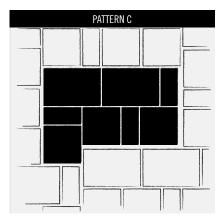


Victorian

Also available in Charleston beginning Fall 2017

LAYING PATTERNS





LAFITT GRANA SLAB	PIECES / PALLET	SQFT / PALLET
7 % x 14 % x 2	36	=
14 % x 14 % x 2	36	-
22 % x 14 % x 2	24	-
Total	96	140

SHAPES & SIZES

3-PIECE COMBO







7 3/8 x 14 7/8 x 2

14 % x 14 % x 2

22 % x 14 % x 2



LAFITT® RUSTIC SLAB

PAVER

APPLICATIONS







AVAILABLE COLORS







Montecito

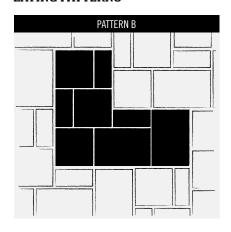


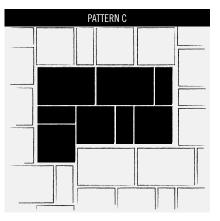
Toscana



Victorian

LAYING PATTERNS





LAFITT RUSTIC SLAB	PIECES / PALLET	SQFT / PALLET
7 % x 14 % x 2	36	=
14 % x 14 % x 2	36	-
22 % x 14 % x 2	24	-
Total	96	140

SHAPES & SIZES

3-PIECE COMBO







7 3/8 x 14 7/8 x 2

14 % x 14 % x 2

22 % x 14 % x 2



MEGA-ARBEL® & MEGA-ARBEL® PATIO SLAB

APPLICATIONS









PAVER

AVAILABLE COLORS



Bella



Montecito



Toscana

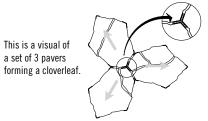


Victorian

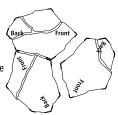
Polymeric sand recommended for this product.

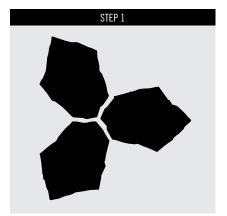
LAYING PATTERNS

Before you start, familiarize yourself with the Mega-Arbel pavers. Begin by placing 3 pavers together to form a cloverleaf.

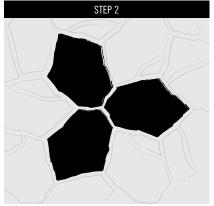


To make the installation easier, the front of the paver should point to the back of the other paver.






Begin by laying 3 pavers at the center of the surface to be covered.



Add more sets of cloverleafs to fill in the surface to be covered.



Complete the balance of the surface to be covered with single pavers.

SHAPES & SIZES

MEGA-ARBEL PATIO SLAB*



15 % x 20 1/16 x 2 %

MEGA-ARBEL 80MM**



15 % x 20 1/16 x 3 1/8

MEGA-ARBEL PATIO SLAB & MEGA-ARBEL	PIECES / PALLET	SQFT / PALLET
15 % x 20 1/16 x 2 1/8	72	104.4
15 % x 20 1/16 x 3 1/8 (80MM)	54	78.3

^{*}Mega-Arbel Patio Slab not recommended for driveway applications.

^{**80}MM Special Order Only. Please contact your local rep for information.



MEGA-BERGERAC®

PAVER

APPLICATIONS









AVAILABLE COLORS





Bella

Toscana

LAYING PATTERNS

 ${\it Random\,Ashlar\,Pattern\,is\,recommended\,for\,this\,product}.$

Polymeric sand recommended for this product.

MEGA-BERGERAC 3-PIECE MODULAR	PIECES / PALLET	SQFT / PALLET
4 3/4 x 9 7/16 x 3 1/8	48	-
9 1/16 x 9 1/16 x 3 1/8	48	-
9 1/16 x 14 3/16 x 3 1/8	40	-
Total	136	88

MEGA-BERGERAC	PIECES /	SQFT /
LARGE SQUARE	PALLET	PALLET
14 3/16 x 14 3/16 x 3 1/8	48	68

SHAPES & SIZES

3-PIECE MODULAR





9 1/16 x 9 1/16 x 3 1/8






9 1/16 x 14 3/16 x 3 1/8



LARGE SQUARE



14 3/16 x 14 3/16 x 3 1/8



MEGA-LAFITT® GRANA

PAVER

APPLICATIONS

SPECIAL ORDER









COLORS AVAILABLE AS SPECIAL ORDER







Victorian

Toscana

LAYING PATTERNS

 ${\it Random\,Ashlar\,Pattern\,is\,recommended\,for\,this\,product}.$

Polymeric sand recommended for this product.

MEGA-LAFITT GRANA 3-PIECE MODULAR	PIECES / PALLET	SQFT / PALLET
5 ¼ x 10 ½ x 3 ½	36	-
10 ½ x 10 ½ x 3 ½	36	-
10 ½ x 15 ¾ x 3 ½	45	-
Total	117	92.7

MEGA-LAFITT GRANA	PIECES /	SQFT /
LARGE SQUARE	PALLET	PALLET
15 ¾ x 15 ¾ x 3 ⅓	54	93

SHAPES & SIZES

3-PIECE MODULAR









15 ¾ x 15 ¾ x 3 ⅓



MEGA-LAFITT® SLATE

PAVER











AVAILABLE COLORS





Bella

Toscana

LAYING PATTERNS

Random Ashlar Pattern is recommended for this product.

Polymeric sand recommended for this product.

MEGA-LAFITT SLATE 3-PIECE MODULAR	PIECES / PALLET	SQFT / PALLET
5 ½ x 10 ½ x 3 ½	36	-
10 ½ x 10 ½ x 3 ½	36	-
10 ½ x 15 ¾ x 3 ½	45	=
Total	117	92.7

MEGA-LAFITT SLATE	PIECES /	SQFT /
LARGE SQUARE	PALLET	PALLET
15 ¾ x 15 ¾ x 3 ⅓	54	93

SHAPES & SIZES

3-PIECE MODULAR










LARGE SQUARE



15 ¾ x 15 ¾ x 3 ⅓

5 1/4 x 10 1/2 x 3 1/8



MEGA-LIBRE®

PAVER

APPLICATIONS









AVAILABLE COLORS







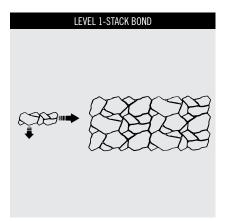
Bella

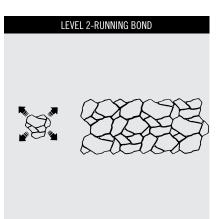
XX

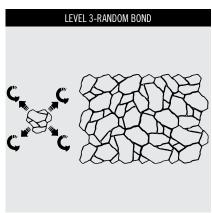
Victorian

Also available in Baja & Autumn..

LAYING PATTERNS







Polymeric sand recommended for this product.

For more pattern options visit belgard.com/products/pavers

MEGA-LIBRE SMALL/LARGE UNITS	PIECES / PALLET	SQFT / PALLET
15 % x 22 x 2 % (Small)	20	-
15 ½ x 30 x 2 % (Large)	20	-
Total	40	83

SHAPES & SIZES

MEGA-LIBRE SMALL UNIT

MEGA-LIBRE LARGE UNIT





15 % x 22 x 2 %

15 ½ x 30 x 2 ¾



MELVILLE™ PLANK

PAVER

APPLICATIONS









NEW IN 2017

AVAILABLE COLORS





Baja

Bella







Charleston

Montecito

Toscana



Victorian

MELVILLE PLANK 3-PIECE SLIM	PIECES / PALLET	SQFT / PALLET
2 3/8 x 5 x 11 13/16	70	=
2 % x 5 x 15 %	70	-
2 3/8 x 5 x 19 11/16	70	-
Total	210	114.5

MELVILLE PLANK 3-PIECE LARGE	PIECES / PALLET	SQFT / PALLET
2 3/6 x 7 1/2 x 11 13/16	50	=
2 3/4 x 7 1/2 x 15 3/4	50	-
2 3/6 x 7 1/2 x 19 11/16	50	=
Total	150	122.7

SHAPES & SIZES

3-PIECE SLIM







2 3/8 x 5 x 19 11/16

3-PIECE LARGE








2 3/8 x 7 1/2 x 11 13/16

2 3/8 x 7 1/2 x 15 3/4

2 3/8 x 7 1/2 x 19 11/16



LAYING PATTERNS



For more pattern options visit belgard.com/products/pavers

MODULINE SLAB®

PAVER

APPLICATIONS









AVAILABLE COLORS*



Bella



Montecito



Toscana





Victorian


NOTE: For paving slab applications, some contractors prefer to pre-compact screeded bedding sand with a small plate compactor. If pre-compaction is done, care must be taken to leave no indentations in the bedding sand surface from the plate compactor. These can be removed by screeding the surface to create a thin layer (6 - 10 mm) of uncompacted sand (also known as fluffing). Paving slabs do not interlock and therefore do not spread loads to their neighbors via joint sand. Given this condition, there is no requirement to force bedding sand into the bottom of the joints when compacting the units on uncompacted bedding sand, as is done with interlocking concrete pavers. Compacting large slab units could lead to unnecessary breakage, so many times contractors may choose to use a mallet to tamp the slabs into place once laid. Slabs do not meet the standard compressive and flexural strengths of interlocking concrete pavers, therefore, Belgard will not be responsible for breakage to Moduline Slabs caused by compaction.

*18 x 18 also available in Rio.

LAYING PATTERNS







For more pattern options visit belgard.com/products/pavers

MODULINE SLAB	PIECES / PALLET	SQFT / PALLET
12 x 18 x 2 ¾	80	120
12 x 24 x 2 3/8	60	120
18 x 18 x 2 ¾	40	90
24 x 24 x 2 3/8	20	80

SHAPES & SIZES

MODULINE SLAB PAVERS



12 x 18 x 2 3/8




18 x 18 x 2 3/8



12 x 24 x 2 3/8



12 X 18 OR 12 X 24 HERRINGBONE



OLD WORLD PAVER™

PAVER

APPLICATIONS





SPECIAL ORDER





COLORS AVAILABLE AS SPECIAL ORDER






Toscana

Victorian

LAYING PATTERNS



Polymeric sand recommended for this product.

OLD WORLD PAVER 3-PIECE COMBO	PIECES / PALLET	SQFT / PALLET
5 ½ x 7 ¾ x 3 ½	88	=
5 ½ x 10 ¼ x 3 ½	96	-
5 ½ x 12 ½ x 3 ½	72	-
Total	256	90.27

SHAPES & SIZES

3-PIECE COMBO







5 1/8 x 7 3/4 x 3 1/8

5 1/8 x 10 1/4 x 3 1/8

5 1/8 x 12 13/16 x 3 1/8



URBANA® STONE*

PAVER

APPLICATIONS









AVAILABLE COLORS





Montecito



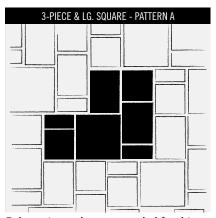
Toscana

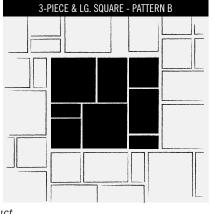


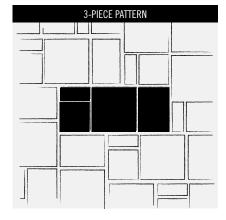
Victorian

Bella

LAYING PATTERNS







Polymeric sand recommended for this product.

URBANA STONE 3-PIECE MODULAR	PIECES / PALLET	SQFT / PALLET
4 x 8 x 2 3/s	90	-
8 x 8 x 2 3/s	90	-
8 x 12 x 2 ¾	90	-
Total	270	116.4

URBANA STONE	PIECES /	SQFT /
LARGE SQUARE	PALLET	PALLET
12 x 12 x 2 %	120	116.25

*80MM AVAILABLE ON SPECIAL ORDER.

Allow for lead time. Check with your local provider for details.

SHAPES & SIZES

3-PIECE MODULAR



4 x 8 x 2 3/8



8 x 8 x 2 3/8





 $8 \times 12 \times 2 \frac{3}{8}$

LARGE SQUARE



12 x 12 x 2 3/8







Be Water Wise & House Proud.

Eliminate standing water, reduce erosion and lower water demand with Belgard® Permeable Pavers.
Our permeable pavers filter and direct storm water, benefiting you and your community.

Aqua Roc™	78
Eco Dublin®	79
Turfstone™	80



AQUA ROC™

PERMEABLE PAVER

APPLICATIONS









Permeable Pavers allow the movement of stormwater through the surface, reducing runoff and improving water quality by filtering pollutants. Learn more at Belgard.com/permeable.



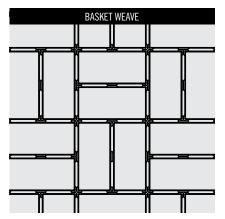
AVAILABLE COLORS



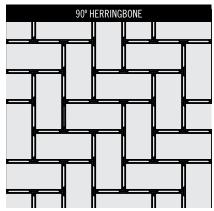


Toscana

LAYING PATTERNS







For more pattern options visit belgard.com/products/pavers

AQUA ROC



AQUA	PIECES /	SQFT /
ROC	PALLET	PALLET
4 ½ x 9 x 3 ⅓	320	90

ECO DUBLIN®

PERMEABLE PAVER

APPLICATIONS









Permeable Pavers allow the movement of stormwater through the surface, reducing runoff and improving water quality by filtering pollutants. Learn more at Belgard.com/permeable.



AVAILABLE COLORS



Toscana

LAYING PATTERNS



SHAPES & SIZES

3-PIECE MODULAR







3 1/16 x 6 15/16 x 3 1/8 6 15/16 x 6 15/16 x 3 1/8 6 15/16 x 10 5/16 x 3 1/8

For more pattern options visit belgard.com/products/pavers

ECO DUBLIN	PIECES / PALLET	SQFT / PALLET
3 1/16 x 6 15/16 x 3 1/8	120	-
6 15/16 x 6 15/16 x 3 1/8	64	-
6 15/16 x 10 5/16 x 3 1/8	104	-
Total	288	91.6

$TURFSTONE^{\text{TM}}$

APPLICATIONS







PERMEABLE PAVER

Permeable Pavers allow the movement of stormwater through the surface, reducing runoff and improving water quality by filtering pollutants. Learn more at Belgard.com/permeable.




AVAILABLE COLORS



Gray

LAYING PATTERNS





For more pattern options visit belgard.com/products/pavers

SHAPES & SIZES

TURFSTONE



24 x 15 3/4 x 3 1/8

TURFSTONE	PIECES / PALLET	SQFT / PALLET
24 x 15 ¾ x 3 ⅓	40	101











Belgard® is excited to off an exclusive product collections to the versatile line of outdoor paving materials. Mirage® Porcelain Pavers are authentic Italian designed porcelain pavers that meet the most aggressive durability standards. Porcelain pavers can be used in a variety of applications – from creative walkways, contemporary pool surrounds and gorgeous patio areas.

	Ardesie	
	Esprit	.86
	Na.Me	
NEW!	Noon	.90
	Quarziti 2.0	.92
	Stones 2.0	
	Sundeck	.96
	UNICO	.98
NEWI	DIET 1	\cap



Uniform appearance



V2: Slight variation



V3: Moderate variation



V4: Substantial variation

ARDESIE

STONE FINISH

APPLICATIONS











Spacers are recommended for all porcelain paver installations. For every 100 sf of porcelain pavers installed, 34 spacers are required.



AVAILABLE COLORS

PLEASE NOTE: For vehicular applications, must be a mortar install over a concrete slab.



African Stone AD 03 NAT



Black Reef AD 04 NAT



Island AD 02 NAT




Vulcan AD 05 NAT



23.54 x 23.54 x ³/₄

ARDESIE 23.54 x 23.54 x ¾	TOTAL
WEIGHT/BOX (LBS)	72
PIECES/BOX	2
SQFT/B0X	7.75
BOXES/PALLET	30
SQFT/PALLET	232.5
PALLET WEIGHT (LBS)	2160



ESPRIT

STONE FINISH

APPLICATIONS











Spacers are recommended for all porcelain paver installations. For every 100 sf of porcelain pavers installed, 34 spacers are required.



AVAILABLE COLORS

PLEASE NOTE: For vehicular applications, must be a mortar install over a concrete slab.



Cremo Delicato EP 01 ST



Crema Luna EP 04 ST



Lagos Grey EP 03 ST




Pietra Piasentina EP 02 ST



 $23.54 \times 23.54 \times {}^{3}/{}_{4}$

ESPRIT 23.54 x 23.54 x ¾	TOTAL
WEIGHT/BOX (LBS)	72
PIECES/BOX	2
SQFT/B0X	7.75
BOXES/PALLET	30
SQFT/PALLET	232.5
PALLET WEIGHT (LBS)	2160



NA.ME

STONE FINISH

APPLICATIONS











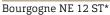
Spacers are recommended for all porcelain paver installations. For every 100 sf of porcelain pavers installed, 34 spacers are required.



AVAILABLE COLORS


PLEASE NOTE: For vehicular applications, must be a mortar install over a concrete slab.







Jura Beige NE 10 ST



Lumnezia NE 21 ST**

SHAPES & SIZES



 $23.54 \times 23.54 \times {}^{3}/_{4}$



17.64 x 35.35 x 3/4

NA.ME 23.54 x 23.54 x ¾	TOTAL	
WEIGHT/BOX (LBS)	72	
PIECES/BOX	2	
SQFT/B0X	7.75	
BOXES/PALLET	30	
SQFT/PALLET	232.5	
PALLET WEIGHT (LBS)	2160	l

NA.ME 17.64 x 35.35 x ¾	TOTAL
WEIGHT/BOX (LBS)	81.4
PIECES/BOX	2
SQFT/BOX	8.7
BOXES/PALLET	27
SQFT/PALLET	234.9
PALLET WEIGHT (LBS)	2198

^{*}Only Available in 24 x 24

^{**}Only Available in 18 x 36



NOON

WOOD FINISH

APPLICATIONS











NEW IN 2017



AVAILABLE COLORS

PLEASE NOTE: For vehicular applications, must be a mortar install over a concrete slab.



Charcoal NN 05 NAT



Daylight NN 01 NAT



Ember NN 02 NAT



Honey NN 03 NAT



 $7.80 \times 47.17 \times {}^{3}/_{4}$



11.73 x 47.17 x ³/₄

NOON 7.80 x 47.17 x ¾	TOTAL
WEIGHT/BOX (LBS)	46
PIECES/BOX	2
SQFT/BOX	5.06
BOXES/PALLET	30
SQFT/PALLET	151.8
PALLET WEIGHT (LBS)	1386

NOON 11.73 x 47.17 x ¾	TOTAL
WEIGHT/BOX (LBS)	73
PIECES/BOX	2
SQFT/B0X	7.75
BOXES/PALLET	20
SQFT/PALLET	155
PALLET WEIGHT (LBS)	1460



QUARZITI 2.0

STONE FINISH

APPLICATIONS












Spacers are recommended for all porcelain paver installations. For every 100 sf of porcelain pavers installed, 34 spacers are required.



AVAILABLE COLORS


PLEASE NOTE: For vehicular applications, must be a mortar install over a concrete slab.



Glacier QR 01 NAT



Mantle QR 05 NAT



Mountains QR 02 NAT



River QR 04 NAT



Waterfall QR 03 NAT

QUARZITI 2.0 23.54 x 23.54 x ¾	TOTAL	QUARZITI 2.0 17.64 x 35.35 x ¾**
WEIGHT/BOX (LBS)	72	WEIGHT/BOX (LBS) 81.4
PIECES/BOX	2	PIECES/BOX 2
SQFT/B0X	7.75	SQFT/BOX 8.7
BOXES/PALLET	30	BOXES/PALLET 27
SQFT/PALLET	232.5	SQFT/PALLET 234.9
PALLET WEIGHT (LBS)	2160	PALLET WEIGHT (LBS) 2198

QUARZITI 2.0 - MODULAR 11.73 x 23.54 x ¾ 23.54 x 35.354 x ¾	TOTAL	QUARZITI 2.0-UNICO 12.99 x 23.54 x ¾	TOTAL
WEIGHT/BOX (LBS)	72	WEIGHT/BOX (LBS)	52
PIECES/BOX	2	PIECES/BOX	52
SQFT/BOX	7.75	SQFT/B0X	-
BOXES/PALLET	20	BOXES/PALLET	40
SQFT/PALLET	155	SQFT/PALLET	-
PALLET WEIGHT (LBS)	1560	PALLET WEIGHT (LBS)	2360

SHAPES & SIZES





MODULAR*







23.54 x 35.35 x ³/₄

**Special Order Size

^{23.54} x 23.54 x ³/₄ 1 11.73 x 23.54 x ³/₄

^{*}Available Colors: Mountains QR 02, Waterfall QR 03

^{***}See page 98 for available colors.



STONES 2.0

STONE FINISH

APPLICATIONS












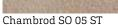
Spacers are recommended for all porcelain paver installations. For every 100 sf of porcelain pavers installed, 34 spacers are required.



AVAILABLE COLORS


PLEASE NOTE: For vehicular applications, must be a mortar install over a concrete slab.







Pierre Bleue SO 10 ST




Pierre Bleue Sablée SO 11 ST



23.54 x 23.54 x ³/₄

STONES 2.0 23.54 x 23.54 x ¾	TOTAL
WEIGHT/BOX (LBS)	72
PIECES/BOX	2
SQFT/B0X	7.75
BOXES/PALLET	30
SQFT/PALLET	232.5
PALLET WEIGHT (LBS)	2160



SUNDECK

WOOD FINISH

APPLICATIONS











Spacers are recommended for all porcelain paver installations. For every 100 sf of porcelain pavers installed, 34 spacers are required.



AVAILABLE COLORS

PLEASE NOTE: For vehicular applications, must be a mortar install over a concrete slab.



shadevariation V2 SLIGHT





Spirit SD 03 RD

SHAPES & SIZES




 $11.73 \times 47.17 \times {}^{3}/_{4}$

SUNDECK 11.73 x 47.17 x ¾	TOTAL
WEIGHT/BOX (LBS)	73
PIECES/BOX	2
SQFT/B0X	7.75
BOXES/PALLET	20
SQFT/PALLET	155
PALLET WEIGHT (LBS)	1460



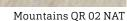
UNICO

STEP AND COPING



AVAILABLE COLORS








River QR 04 NAT



Quarziti 2.0 Waterfall QR 03 NAT


Quarziti 2.0




RIFT

PORCELAIN VENEER

COMING LATE SUMMER 2018



AVAILABLE COLORS



ARDESIE - African Stone AD 03 NAT



ARDESIE - Island AD 02 NAT



NOON - Charcoal NN 05 NAT



NOON - Daylight NN 01 NAT



QUARZITI 2.0 - Glacier QR 01NAT





QUARZITI 2.0 - River QR 04

SHAPES & SIZES

4.13 x 17.72 x ³/₄

RIFT 4.13 x 17.72 x ¾	TOTAL
WEIGHT/BOX (LBS)	32.7
PIECES/BOX	14
SQFT/B0X	7.1
BOXES/PALLET	55
SQFT/PALLET	390.7
PALLET WEIGHT (LBS)	1800







The Building Blocks of Greatness.

Give your garden structure and style. Create a custom fireplace, build more privacy or make additional seating with versatile freestanding and retaining wall blocks.

	Anchor Highland Stone®	.104
NEW!	Belair Wall® 2.0	.106
	Castle Manor®	.108
	Celtik® Wall	.110
	Mega-Tandem™ (MSRW®)	.112
	Weston Stone® & Weston Stone® Universal	.114



ANCHOR HIGHLAND STONE®

FREESTANDING & RETAINING WALL

APPLICATIONS









AVAILABLE COLORS



Bella



Montecito*



Toscana



Victorian

SHAPES & SIZES

6" & 12" RETAINING WALL





6 x 6 x 12

6 x 12 x 12

18" RETAINING WALL



6 x 18 x 12

6" & 12" FREESTANDING WALL



6 x 6 x 9



6 x 12 x 9

18" FREESTANDING WALL



6 x 18 x 9

COLUMN/CORNER



6 x 18 x 9

EXTRA LARGE CAP



13 x 18/12 x 3



HIGHLAND STONE 6"/12" RETAINING WALL	PIECES / PALLET	SQFT / PALLET
6 x 6 x12	36	-
6 x 12 x12	36	-
Total	72	27

HIGHLAND STONE 6"/12" FREESTANDING WALL	PIECES / PALLET	SQFT / PALLET
6 x 6 x9	48	-
6 x 12 x9	48	-
Total	96	32

HIGHLAND STONE 18"	PIECES /	SQFT /
FREESTANDING WALL	PALLET	PALLET
6 x 18 x 9	36	

HIGHLAND STONE 18"	PIECES /	SQFT /
RETAINING WALL	PALLET	PALLET
6 x 18 x 12	36	

HIGHLAND STONE	PIECES /	SQFT /
COLUMN/CORNER	PALLET	PALLET
6 x 18 x 9	32	36

HIGHLAND STONE	PIECES /	LNFT /
EXTRA LARGE CAP	PALLET	PALLET
13 x 18/12 x 3	63	78.75

 $^{{\}it *Montecito\ Only\ Available\ in\ Retaining\ Wall,\ Column\ and\ Cap.}$



BELAIR WALL® 2.0

FREESTANDING & RETAINING WALL

APPLICATIONS











NEW IN 2017



For walls over 30 inches in height, soil reinforcement is generally necessary. A qualified engineer should be consulted for design and analysis of structures.

AVAILABLE COLORS



Toscana



Victorian

BELAIR WALL 2.0 6" FREESTANDING WALL	PIECES / PALLET	SQFT / PALLET
6 x 6 x 5	30	-
6 x 10 x 5	30	-
6 x 16 x 5	60	-
Total	120	30

BELAIR WALL 2.0 6" RETAINING WALL	PIECES / PALLET	SQFT / PALLET
6 x 6 x 8	15	-
6 x 10 x 8	15	-
6 x 16 x 8	30	-
Total	60	30

BELAIR WALL 2.0	PIECES /	SQFT /
COLUMN/CORNER	PALLET	PALLET
6 x 16 x 7 ¼	28	28

BELAIR WALL 2.0	PIECES /	LNFT /
CAP	PALLET	PALLET
3 x 8 x 13 ½	144	90

BELAIR WALL 2.0	PIECES /	SQFT /
CAP END UNIT	PALLET	PALLET
3 x 8 x 13 ½	36	

BELAIR WALL 2.0	PIECES /	SQFT /
WALL END UNIT	PALLET	PALLET
6 x 8 x 11	42	-

U-START	PIECES /	LNFT /
BASE BLOCK	PALLET	PALLET
18 ½ x 12 x 3 ½	56	86.33

SHAPES & SIZES

6" FREESTANDING WALL



6 x 6 x 5







6 x 16 x 5

6" RETAINING WALL



6 x 6 x 8

6 x 10 x 8



6 x 16 x 8

COLUMN/CORNER



 $6 \times 16 \times 7 \%$

CAP



3 x 8 x 13 ½

CAP END UNIT



3 x 8 x 13 ½

WALL END UNIT




6 x 8 x 11

U-START BASE BLOCK



18½ x 12 x 3½



CASTLE MANOR®

RETAINING WALL

APPLICATIONS











For walls over 30 inches in height, soil reinforcement is generally necessary. A qualified engineer should be consulted for design and analysis of structures.

AVAILABLE COLORS







CASTLE MANOR WALL	PIECES / PALLET	SQFT / PALLET
6 x 6/4 x 10	10	-
6 x 8/6 x 10	10	-
6 x 8/7 x 10	10	-
6 x 10/8 x 10	10	-
6 x 12/10 x 10	10	-
6 x 16/14 x 10	10	-
Total	60	26

CASTLE MANOR	PIECES /	SQFT /
COLUMN	PALLET	PALLET
	2	26.67

CASTLE MANOR	PIECES /	LNFT /
CAP	PALLET	PALLET
3 x 12/8 x 12	72	60

SHAPES & SIZES

CASTLE MANOR WALL







6 x 8/6 x 10



6 x 8/7 x 10



6 x 10/8 x 10



6 x 12/10 x 10



6 x 16/14 x 10


COLUMN





3 x 12/8 x 12

Fiberglass pins included with wall units.



CELTIK® WALL

RETAINING WALL

APPLICATIONS













AVAILABLE COLORS







Bella

Victorian

Toscana

CELTIK WALL 135MM	PIECES / PALLET	SQFT / PALLET
5 ¼ x 6 ¾ x 9	20	-
5 ¼ x 10 ¼ x 9	20	-
5 ¼ x 13 ¾ x 9	20	=
5 ¼ x 17 ¼ x 9	20	-
Total	80	35

CELTIK WALL	PIECES /	LNFT /
CAP	PALLET	PALLET
3 ½ x 12 x 16	72	96

SHAPES & SIZES

135MM CELTIK WALL









CAP




 $3 \frac{1}{2} \times 12 \times 16$

5 ½ x 10 ½ x 9

5 1/4 x 13 3/4 x 9

5 1/4 x 17 1/4 x 9



$MEGA-TANDEM^{TM}$

MASS SEGMENTAL RETAINING WALL (MSRW®)

APPLICATIONS



SPECIAL ORDER



COLORS AVAILABLE AS SPECIAL ORDER





Toscana

Victorian

SHAPES & SIZES

MEGA-TANDEM



12 x 24 x 3

MEGA-TANDEM COPING



6 3/4 x 17 x 3

MEGA-TANDEM	PIECES /	SQFT /
(MSRW)	PALLET	PALLET
12 x 24 x 3	48	48

MEGA-TANDEM COPING	PIECES / PALLET	LINEAR FT / PALLET
6 3/4 x 17 x 3	96	136

CONNECTORS



22 5/16 Connector Supports gravity walls up to 6'



41 % Connector Supports gravity walls up to 10'



WESTON STONE® 3-PIECE & WESTON STONE® UNIVERSAL

APPLICATIONS












FREESTANDING & RETAINING WALL



AVAILABLE COLORS







Victorian



Toscana

WESTON STONE 3-PIECE MODULAR	PIECES / PALLET	SQFT / PALLET
4 x 8 x 8	42	-
4 x 12 x 8	42	-
4 x 16 x 8	42	-
Total	126	42

WESTON STONE	PIECES /	SQFT /
UNIVERSAL	PALLET	PALLET
4 x 12 x 8	100	33.5

SHAPES & SIZES

3-PIECE MODULAR



4 x 8 x 8



4 x 12 x 8



UNIVERSAL



4 x 12 x 8

See page 130 for Weston Stone Fire Pit Kit.







Dive into the Details.

Whether chiseled and brawny or smooth and precise, it's the finishing touches—like driveway curbs, patio steps and pool coping—that make the final statement.

	Anglia Edger	118
	Marina™ Coping	119
NEW!	Melville™ Curb	120














AVAILABLE COLORS







Toscana



Victorian

SHAPES & SIZES

ANGLIA EDGER



SMALL RECTANGLE $8 \frac{1}{8} \times 5 \frac{1}{4} \times 8$



MEDIUM RECTANGLE $10 \frac{1}{2} \times 5 \frac{1}{4} \times 8$



LARGE RECTANGLE 15 % x 5 ¼ x 8



X LARGE RECTANGLE 18 x 5 ½ x 8

ANGLIA EDGER	PIECES / PALLET	LNFT / PALLET
8 1/8 x 5 1/4 x 8	12	-
10 ½ x 5 ¼ x 8	12	-
15 % x 5 ¼ x 8	12	-
18 x 5 ¼ x 8	24	-
Total	60	69.75

MARINA™ COPING

COPING









AVAILABLE COLORS



Montecito



Toscana



Victorian

Also available in Graphite..

SHAPES & SIZES

MARINA 6" COPING



MARINA	PIECES /	LNFT /
COPING	PALLET	PALLET
6 x 12 x 2 ¾	126	63

MELVILLE™ CURB

CURBING

APPLICATIONS











AVAILABLE COLORS







Victorian



Montecito



Toscana

SHAPES & SIZES

MELVILLE CURB



4 x 24 x 6½

MELVILLE	PIECES /	LNFT /
CURB	PALLET	PALLET
4 x 24 x 6 ½	48	96







BORDERS & BANDING

DESIGN IDEAS FOR A ONE-OF-A-KIND SPACE

Visually appealing designs and accents can add interest and depth to your outdoor living area—delineating and defining your space or sections within it.

Depending on your personal desires, you may use complementary or contrasting elements to make your space distinctively yours.











Complementary COLORS & TEXTURES

Use pavers of complementary colors and textures to create a coordinated, harmonious outdoor space. Lighter tones open up an area, while darker ones make a space feel smaller and more intimate. Add depth to your space by blending pavers of similar tones. Pair pavers in the same style for complementary textures that define outdoor sections yet offer a smooth transition from one area to another.

Contrasting COLORS & TEXTURES

Combine pavers of contrasting colors and textures to create an intricate and aesthetically appealing design. Define your space by using dark paver colors to line an area of light color, or vice versa. Add depth with contrasting textures. Use pavers of different styles to pair contrasting textures to accent your outdoor area and add visual appeal.

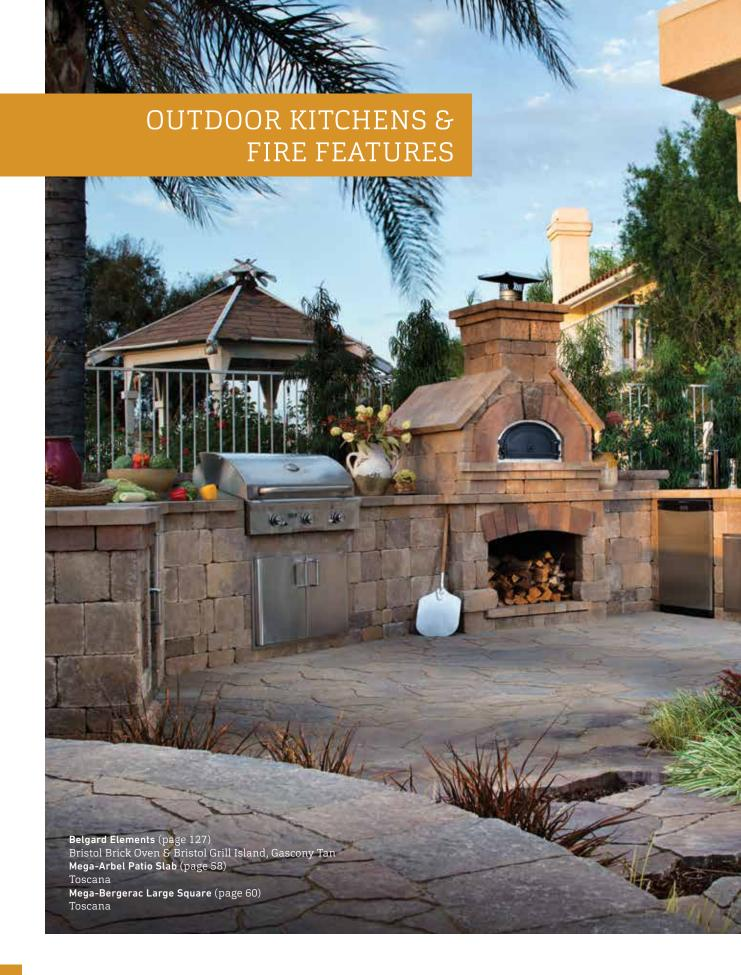








For more design and accent ideas visit: Belgard.com/accents





Delaxation Made Simple.

Make the outdoors a little cozier with Belgard's collection of modular pre-built outdoor kitchens and fire features. With our pre-assembled tailored designs what you see is what you get, nothing is left to chance. The modularity of the system also allows for a quicker and cleaner installation process, which means you'll be cozied up by the fire by nightfall.

	Bordeaux [™] Series	.126
	Bristol [™] Series	.127
	Brighton [™] Series	.128
	Brick Ovens	.129
NEW!	Weston Fire Pit Kit	.130



BORDEAUX™ SERIES

SHAPES & SIZES

FIREPLACE 2'7"Dx4'3"Wx7'8"H



PLEASE NOTE: Wood Burning Only. Gas Log Sets and Components need to be purchased and installed separately.



COLOR OPTIONS:







Buff Midnight Accent Options

WOOD BOXES2'11/4"D x 3'3"W x 3'1"H
per box



GRILL ISLAND 2'6"D x 5'11"W x 3'5"H



BRICK OVEN 42½"D x 53¼" W x 92"H



BRISTOL[™] SERIES

SHAPES & SIZES

FIREPLACE & HEARTH

Fireplace: 3'D x 5'W x 9'3"H Hearth: 2'D x 5'W x 11"H



PLEASE NOTE: Wood Burning Only. Gas Log Sets and Components need to be purchased and installed separately.

WOOD BOXES

2'4"D x 3'W x 3'3"H per box



GRILL ISLAND

3'D x 6'4"W x 4'4"H





COLOR OPTIONS:



Gascony Tan Body



Cotswold Mist Body



Ashbury Haze Accent



Brookstone Slate Accent

BRICK OVEN

4'D x 4'W x 8'5"H



BRIGHTON™ SERIES

SHAPES & SIZES

FIREPLACE
3'4"Dx4'4"Wx8'4"H



PLEASE NOTE: Wood Burning Only. Gas Log Sets and Components need to be purchased and installed separately.

WOOD BOXES

2'4"D x 2'8"W x 2'11"H per box





COLOR OPTIONS:



Gascony Tan Body



Cotswold Mist Body



Ashbury Haze Accent



Brookstone Slate

Accent

BRICK OVENS

SHAPES & SIZES

ELEMENTS CART TABLE TOP

BORDEAUXTM

see page 126 for product dimensions



CBO AMERICANO CART

34D x 34W x 81%H









Terracotta Stainless Dark Roast

CBO CART MODEL-750

40D x 351/2W x 81/8H



BRISTOL™

see page 127 for product dimensions





Actual size & color may vary. Check with your local provider for availability and pricing.



Silver Vein Copper Vein

CBO AMERICANO COUNTERTOP

34D x 34W x 381/2H



CBO COUNTERTOP MODEL-750

40D x 351/2W x 445/8H



WESTON FIRE PIT KIT

APPLICATIONS



NEW IN 2017

AVAILABLE COLORS







Bella

Call your sales rep for details.

Toscana

FIRE PIT KITS INSTALLATION INSTRUCTIONS

Before you begin, check the building code in your area and with your local fire department. There may be restrictions on open fires or requirements as to where you can place the fire pit in relation to your house or other structures. The fire pit should sit on a firm, non-combustible base, such as 6" of compacted gravel.

Dig a hole at the center point approximately 12" wide by 2' deep and fill it with crushed stone. The hole acts like a sump to drain rainwater, ashes and soot.

Use the insert as a guide to lay out the first course. Place it on the ground and position the block around the frame. Set aside the ring.

Position the second course by offsetting the joints from the block in the row below. For a uniform inside diameter, plumb the units to the back of the block. Repeat this for the remaining courses until you have reached the desired height.

ROUND: 4 courses - 72 pieces of Weston Stone 3-piece Modular - 24 of each size - per pallet

SQUARE: 4 courses - 64 pieces of Weston Universal per pallet

- Metal round ring is 51%" diameter with a 3" perimeter lip. The final construction dimension is 57%" diameter.
- Metal square Insert is 39¼" x 39¼" with final construction dimensions of 44".

Insert the fire-ring into the blocks and check for a snug fit around the top flange. Fill the fire pit with a graded stone or sand to the bottom of the inside flange. Reposition blocks if needed. A few dabs of construction grade adhesive along the outside edge may be used to secure the top two layers of block.

SHAPES & SIZES

WESTON UNIVERSAL



4 x 12 x 8

3-PIECE MODULAR








4 x 8 x 12

4 x 8 x 16







Protect Your Investment

An investment in pavers adds character and value to a home. However, the erosion of sand from the joints and the appearance of weeds and ants can diminish the beauty of your outdoor space. The selection of a quality jointing sand and protector is an excellent way to prevent a stunning creation from fading with time.

NEW! : Techniseal®

HP Nextgel ¹⁷	134
RG+ Polymeric Sand	135
DRiBOND™	134
Hardscape Adhesives	137
EZ Base®	137
Paver Edging	138
Paver Care	139
Prepare & Clean	140
Protect	140
Joint Stabilizing Protectors	141
NuLOOK® Tinted Protectors	141



NEWHP NEXTGEL™

THE BEST SAND EVER CREATED











HP NextGelTM is a high-performance jointing sand especially effective on surfaces exposed to heavy traffic and high-humidity areas. It is also the recommended product for false or wide joint applications.







HP NEXTGEL™ JOINTING SAND

- Heavy-sloped and high-traffic areas
- · High-humidity areas and pool decks
- Commercial, residential and public projects
- False or wide joints from 1/16" to 4"

Also ideal for natural stones, textured or clay pavers and porcelain tiles

A NEW JOINTING TECHNOLOGY

In 2015, after five years of research and testing, Techniseal® launched NextGelTM, a technology that would revolutionize the paver industry. With this breakthrough, Techniseal® discovered a way to speed installation and overcome multiple issues faced by earlier generations of polymeric sands.

THE DUST[†]

Most polymeric sands generate a sticky cloud of dust during installation that can be an irritant to the installation crew and can coat nearby homes and vehicles. NextGel™ is the first jointing sand technology that is completely polymer dust free, for a cleaner environment.

THE HAZE

Polymer particles that are too small to be swept off with a broom will stick to the surface of pavers, producing a dull haze. NextGel™ creates larger polymer bundles that won't remain on the surface, eliminating hazy residue.

THE WASTE

The active ingredient in traditional polymeric sand separates during sweeping, rendering leftover sand useless. NextGel's larger particles ensure a consistent mix, and leftover sand can be used again.

† This product contains no dust from additives.

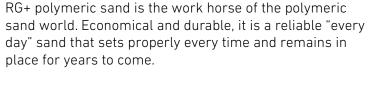
RG+ POLYMERIC SAND
















RG+ POLYMERIC SAND

- Standard installations
- Light vehicular traffic areas
- Driveways, patios and walkways
- For paver joints from 1/16" to 1"

THE ORIGINAL BRAND YOU CAN TRUST

The inventor of polymeric sand, Techniseal® continues to lead the industry and develop increasingly efficient high-tech jointing sand formulas to ensure the stability and durability of paver installations. Unlike mortar, Techniseal® sands retain flexibility to resist cracking caused by moisture changes, freezing and thawing. In addition, Techniseal® sands also inhibit weed growth, resist insect infestation, and resist erosion caused by sweeping, wind, rain and pressure washing.



NEW DRiBOND™

ADVANCED DRY MUDSET

SPECIAL ORDER











A NEW DRIVEWAY IN A DAY


DRiBOND™ is a revolutionary product specially designed for the overlay of thin pavers (1" or 30mm) on existing concrete. With DRiBOND, there is no need to remove the existing concrete pavement. It can be installed quickly and easily over most sound concrete surfaces.



DRIBOND™

- Applied directly to existing concrete slab
- No concrete removal no material disposal
- Ideal for thin paver overlays
- Dry application
- No mixing ready to use
- Reduces installation time

Available as Special Order Only.



HARDSCAPE ADHESIVE

















NEW

STRUCTURE BOND™ FOAM ADHESIVE

- Super-strength hardscape foam adhesive
- Developed for the construction industry
- Precise delivery no mess, no waste
- Adjustable bead size











RG+ CONCRETE ADHESIVE

- Elastomeric resin-based compound remains flexible
- Ultra-adherent on dry, wet or frozen surfaces
- Ideal for the construction of retaining walls
- Low-VOC formula



NEW EZ BASE®

PANEL BASE SYSTEM

SPECIAL ORDER





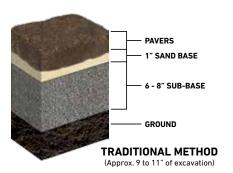


EZ BASE®

- Easy to install
- Saves up to 8 inches of excavation
- Each panel replaces up to 250 lbs of base aggregates
- Ideal for porcelain tile installation
- Durable will not degrade in the ground

EZ Base is a revolutionary new way to install interlocking pavers. These easy-to-install high-density foam panels replace the need for a traditional compacted aggregate layer base system.

A technology that saves time, labor and money!







Available as Special Order Only.

NEW PAVER EDGING

RIGID AND COIL EDGING

SPECIAL ORDER







The perfect edging for the perfect, durable hardscape project. Techniseal offers edging products to meet the demands of any paver project.



8-FOOT RIGID PAVER EDGING

CUT on THE GO Design System

- Easy snap connection
- Can easily be cut on the ground
- Convenient and easy to use
- · Heavy duty injection molded
- Made from 100% recycled material



40-FOOT COIL PAVER EDGING – STANDARD 40-FOOT COIL PAVER EDGING – LOW PROFILE

40 feet of Edging in a Compact Package

- Saves product from being damaged
- Easy to handle
- Flexible and durable
- Makes it easy to create aggressive curves
- Compact coil offers 40' of edging in a small package
- No more messy broken bundles
- Made from 100% recycled material

Available as Special Order Only.



Paver Care


What ages concrete pavers? Although concrete pavers are extremely durable, they are not impervious to time and nature. Over time, the surface can begin to wear, exposing more of the aggregates underneath and making the color appear faded. In addition, unprotected pavers are more easily stained by accidental spills, automobile fluid leaks, organic debris, soluble salts and various environmental factors.

Can I stop or slow concrete pavers from aging? Absolutely. The application of a high-quality protective sealant will slow down the clock and keep pavers looking newer, longer. Embrace proper application and decide what's best for your pavers.

THE ULTIMATE PROTECTION SYSTEM

Techniseal's 3-step treatment system guarantees the best result. Remove stains with the right Stain Remover, prepare the surface with a Paver Prep, then apply a Protector that delivers the look you want.

Choice of 4 Looks & Finishes









PREPARE & CLEAN













Before sealing, it's important to properly prep the surface by removing stains, dirt and debris. Techniseal® offers a full line of products formulated to clean the most common stains.



STAIN REMOVERS CLEANERS

PROTECT













Techniseal® sealants protect concrete pavers from stains and the harsh effects of nature, ensuring lasting beauty. Available in three finishes.









Color Boost



WATER-BASED

JOINT STABILIZING PROTECTORS







Techniseal® Joint Stabilizer protectors are specially designed to stop the movement of aggregates (permeable paver joints) or sand (conventional paver joints) while protecting pavers.







NuLOOK® TINTED PROTECTOR

SPECIAL ORDER









NuLOOK® modifies or rejuvenates the original color of pavers while protecting against stains and deterioration. Available in four distinct translucent colors.



- Colors pavers
- Translucent
- Stain guard
- Water-based
- For bare surfaces or surfaces previously sealed with this product or with Clear Look Protector EV









Brick Red


Charcoal

Honey

Cognac



Available as Special Order Only.



Understanding the Process

Belgard® will improve the beauty and value of your home. But like any construction project, it's worthwhile to have as much information as possible before you begin the process. With that in mind, this next section is dedicated to helping you make the best decisions and understand what to expect before you get started with your project.

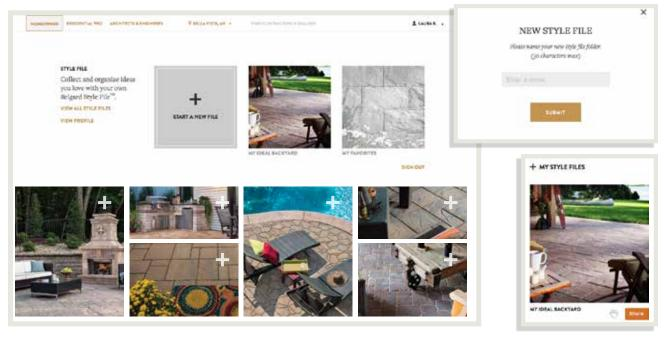


Inspiration

Every project begins with an idea, a dream. Belgard® products are designed to last the lifetime of your home, so before you begin it's important to explore the options that are available. Learn whats possible so that you can develop and nurture that dream into an outdoor space that truly mirror your personal style.

Create Your Online Style File

With your **Belgard Style File™**, you can peruse our Belgard.com inspiration galleries to collect and organize the outdoor hardscape ideas that speak to you. Gathering images of your dream patio or outdoor space will illuminate and help define your ultimate design. Later, you can share your Style File with your contractor to bring your hardscaping ideas to life.



Create and name multiple Style Files to organize images and products in various ways. For example, make one Style File for "Fire Pit Ideas" and another for "Outdoor Kitchens", whatever is important to you. Simply click on any plus sign throughout the website to add a product or image to one of your Style Files. Every Style File can be saved online and shared through email or social media.

Looking for More Inspiration?

In addition to the Belgard Style File, Belgard provides a variety of other avenues to help nurture your dream so you can design and create the ideal outdoor living space. In addition to this catalog, Belgard offers a free Idea Book, which can be ordered from Belgard.com, that offers pages of exquisite outdoor living designs. We also invite you to visit our Pinterest and Facebook pages for a showcase of online design ideas. And for a variety of tips on both designing and living in your outdoor living space, visit the "Outdoor Living by Belgard" blog at **Belgard.com/blog**.

Outdoor Design Basics

Creating your outdoor space begins with navigating through the variety of products you have to choose from. The fun starts with narrowing those products down based on a few personal style choices to bring your ultimate product selection into focus. Below is a simple guide on what style cues to consider when choosing your hardscape products:

Colors

Pavers come in neutral and natural tones such as grays, tans, reds, ivories and blends of each. They can work to complement or harmonize with your existing color schemes. Pick what you love, but also understand your vision so you pick tones with intent.



Shapes

Paver shapes have evolved over time. Once simple rectangular stones, they now come in a wide assortment of sizes and shapes that can be mixed to look natural or to create geometric patterns. Belgard specializes in irregular shapes that combine to form a less structured stone or flagstone appearance.



Textures

Paver textures can help you subtly accent your design scheme. Our pavers come in several different textures —including smooth and contemporary options, natural stone textures and rustic antiqued textures.



Borders & Accents

Once you have selected your primary paver, don't forget to finish the space with borders and accents. You can really show your style and choose to match, complement or contrast your primary paver selection. Have fun with the process and make your space one-of-a-kind.



Visualize Your Project

Belgard's online **Project Visualizer** allows you to be your own hardscape designer. Choose from our image library of patios, driveways and walkways, or upload your own photo to experiment with paver styles and colors and explore an infinite number of design possibilities.

Option 1: Using the Image Library Select an image, then simply click on a paver field to highlight it and change the paver style, color or

change the paver style, color or laying pattern. It's as simple as pointing and clicking, with easy-to-understand navigation.

Option 2: Create Your Own Design

Upload a photo of your driveway or backyard, then follow the toolbox instructions to outline and create fields where you'd like to install pavers. Experiment with a variety of paver styles and colors, create contrasting borders, vary the laying patterns – have fun creating your own design!

Save & Share Your Designs

Additional tools allow you to save and compare different versions, as well as share your ideas through email or social media.

Ready to "Visualize" Your Backyard Makeover? Visit Belgard.com/Seeit



Project Phasing

If you have a large project and would like to phase out construction over time, be sure to plan the entire design before you get started so that you can plan for any future electrical, plumbing or drainage needs.



Belgard® Preferred Payment

Instead of phasing the project out over months or years, talk to a **Belgard Authorized Contractor or Dealer** about building now and paying later with same-as-cash financing that allows you to spread out the expenditure instead of the construction. There are often construction economies that can be achieved by doing the entire project at once, which could save you both money and time. Plus, you get to start enjoying your dream outdoor living space much sooner!

Selecting a Contractor

A hardscape project is an important investment in your home, and selecting the right contractor is a critical decision. Don't be afraid to ask a lot of questions. It's important that you get to know your contractor so that you can work together as a team to create your ideal outdoor living space.

What to Ask

- Installing hardscapes is a SPECIALIZED SKILL that requires training and experience. Inquire about specialized certifications and training from organizations like the Interlocking Concrete Paver Institute (ICPI). All **Belgard® Authorized Contractors** are required to have at least one team member who is ICPI certified and must meet annual requirements to maintain the company's "authorized" status.
- Ask for CUSTOMER REFERENCES and to see photos of past projects, both for design ideas
 and to get a sense of the contractor's level of creativity, expertise and work ethic. Ask
 for an address or two and check out the workmanship up close, with the homeowner's
 permission of course.
- Determine upfront which aspects of the project the contractor can handle. Will their team manage aspects like LANDSCAPING, PLUMBING, IRRIGATION AND LIGHTING – or will you be expected to handle this separately?
- Be sure to get a complete understanding of PAYMENT TERMS and estimated start date and turn-around time.
- It important to hire a contractor who can provide PROOF OF INSURANCE and is able to guarantee their work for a period of at least one year after the installation.

Ch	ecklist for	Contractor:		
	Industry Certifica	tion (ICPI, NCMA, SRW)		Work Schedule
	Proof of Insurance			Price Estimate
	Workmanship Guarantee (one year minimum)			Scope of Work/Contract
	Business License/Contractor's license (where applicable)			Referrals
To find a Belgard Authorized Contractor or Dealer visit Belgard.com/locator				

What to Expect

Before breaking ground, it's important to see a design sketch so that you and the contractor are both on the same page. If your contractor uses the **Belgard® Design Studio**, you can see photo-realistic 3-D images, which will give you an idea of how your space will look.





The Belgard Design Studio can transform photos of your space and a design sketch from your contractor into realistic imagery of your future outdoor living space, taking into account existing structures and landscaping, as well as future furniture placement and lighting. To see samples of existing 3-D designs, visit **Belgard.com/DesignStudio**.



Project Considerations & Timeline

All outdoor projects are subject to weather conditions, so even with the best plan, there could always be delays. The timeline for your hardscaping project depends on several factors including the size and scale of the project, permitting needs (which vary by municipality), and the acceptance of any community organizations, such as homeowner associations or architectural review boards. It's also a good idea to check with your contractor to ensure that all items being installed are readily available and don't require a long lead time.

All things considered, the general project should be conducted in phases, which include but are not limited to: demolition, site preparation, base material installation, bedding sand installation, hardscape installation, joint sand installation, and then followed by additional paver cleaning and sealing. Be sure to discuss any construction phases that might be disruptive to your neighbors so that you can communicate that information to them as needed.

After the installation, be sure to do a final walk-through with your hardscape contractor to ensure that everything covered in the contract is complete, and you are satisfied with the work.

Installation Process

Paver installations require that the designated area is cleared by removing any existing grass or plants and digging an area deep enough to account for the base layer, sand and pavers.



BASE

Pavers are installed on a compacted granular aggregate which should be between 4 and 6 inches deep. The depth of the base layer is influenced by the soil type and application. The base layer should be leveled and compacted firmly, and will safeguard against the pavers shifting or settling.

BEDDING SAND

Once the base is in place, a layer of sand is added and leveled or screeded. Bedding sand plays a critical role in ensuring proper interlock between the pavers and allowing for a smooth surface. Bedding sand should be at least 1-inch deep and spread evenly across the base material.

JOINT SAND

Pavers are laid on top of the leveled sand. Joint sand is then swept into the joints between the pavers, and a compactor can be used to ensure the sand is evenly distributed into the joints. Joint sand helps to further lock the pavers in place and plays a critical role in keeping debris and weeds out of the joints.

Product Quality

Belgard's manufacturing processes are world-class, using only quality materials to produce hardscapes that resist breaking and fading and will provide lasting beauty for your home. We proudly stand behind our products with a lifetime transferable limited warranty. You can relax knowing that once your Belgard® hardscape is installed by an authorized contractor, it's warrantied for as long as you own your home. The warranty can also a transferable asset when you sell your home.



Good Housekeeping Seal

Belgard is the only hardscape manufacturer to be backed by the Good Housekeeping Seal, the most recognized distinction of product quality in the home improvement industry. In addition to the limited lifetime warranty through Belgard, Good Housekeeping offers a limited two-year warranty on all products that carry the Seal.

Long Term Care & Maintenance

Even though Belgard® pavers are extremely durable and come with a lifetime structural warranty, seasonal maintenance is encouraged to preserve the beauty and integrity of your hardscape installation.

GENERAL MAINTENANCE

Clean your pavers each Spring with a coarse-bristle "stable" broom and a paver cleaner to keep them looking like new. Be careful when cleaning your Belgard pavers with power washers as the force of the spray can damage the aggregate under the paver's surface.

TECHNISEAL® CLEANERS & SEALERS

Part of the Oldcastle® family of architectural products, Techniseal has been a world leader in joint sand stabilization and paver maintenance products for over 30 years and is the preferred brand for use with Belgard pavers. Techniseal offers the ideal suite of cleaning and sealing products to ensure the lasting beauty of your Belgard installation for years to come.

RETAIN

If you love the appearance of your Belgard pavers just the way they are, we have the sealer to preserve that aesthetic and protect against stains.

ENHANCE

If you prefer the inner beauty that is revealed when your Belgard pavers get wet, we have sealers to provide that look in both matte and gloss finishes.

APPLICATION

Professional application is recommended in order to ensure the best longevity of Techniseal maintenance products. Proper surface preparation and thorough and even coverage of a sealant will guarantee the longest life possible. Reapplication should occur every 3-5 years, depending on weather, use and the sealer selected.

PERMEABLE PAVERS

Permeable pavers can be maintained in much the same way as standard pavers. The primary difference is that instead of using joint sand, permeable paver joints are filled with fine aggregate that allows rainwater to drain into the joints. If the joints have become clogged with debris, affecting water infiltration, the joints should be vacuumed and re-jointed with aggregate.





ABOUT US

At Belgard®, our uncompromising quality and craftsmanship sets the standard for hardscapes, landscape design and innovation. Our products combine weather-resistant beauty and long-lasting durability to create captivating outdoor spaces that last for decades with minimal maintenance. And our remarkably natural look and feel is unrivaled in the industry.

Since 1995, our locally made and nationally backed products have transformed thousands of residential and commercial properties across North America. With more shapes, styles and textures than any other brand, Belgard's outdoor living paving and wall products aren't just functional, they infuse outdoor spaces with distinctive atmosphere and style.

Every day, our network of Belgard Authorized Dealers and Contractors helps customers realize their outdoor dreams. And every year, we strive to improve our product and service offerings by dedicating more than 20,000 hours to research and development. By staying ahead of design trends, we are able to provide design-forward products that homeowners envision for their backyard spaces.

All of our outdoor products—when installed by a Belgard Authorized Contractor—are covered by a transferable lifetime limited warranty. That's just part of our commitment to lasting outdoor beauty.

Let today be the start of something new...

Stay connected with Belgard for design inspiration, entertaining ideas, contests, recipes and more.

Belgard.com/Enews

Facebook.com/BelgardHardscapes

YouTube.com/BelgardHardscapes

Belgard.com/Blog

P Pinterest.com/Belgard

Twitter.com/Belgard

PEACE OF MIND, GUARANTEED

Lifetime Transferable Limited Warranty

Oldcastle Architectural, Inc. ("Belgard") is proud to inform you that all of our interlocking concrete paver and retaining walls ("Products") meet and/or exceed the requirements of ASTM C-936 and ASTM C-1372. Belgard guarantees its Products against these standards for the lifetime of the Product defined by ICPI. This guarantee does not apply to splitting, chipping or other breakage that could be caused by impact, abrasion or overloading. This warranty is transferable. *The original proof of purchase is required*.

This warranty is only valid if the material is installed under the guidelines of the ICPI (www.ICPI.org), The NCMA (www.ncma.org) or the Belgard Installation Guideline Manual. Improper installation voids this warranty. This warranty is for residential applications only and does not apply to commercial applications. It is recommended that the job is installed by a Belgard Authorized Contractor who guarantees their workmanship for a minimum of 2 years from the date of install.

For warranty service, contact Belgard at 1-800-BELGARD. A service representative will investigate your claim within 10 business days. If the Belgard Product fails to meet the specifications, Belgard will replace the defective product at no charge. Color matching cannot be guaranteed. Belgard will not be responsible for any replacement labor, consequential damages or incidental damages. THIS WARRANTY GIVES YOU SPECIFIC LEGAL RIGHTS, AND YOU MAY ALSO HAVE OTHER RIGHTS WHICH VARY FROM STATE TO STATE. SOME STATES DO NOT ALLOW FOR THE EXCLUSION OR LIMITATION OF INCIDENTAL OR CONSEQUENTIAL DAMAGES, SO THE ABOVE LIMITATION OR EXCLUSION MAY NOT APPLY TO YOU.

For more information, please visit us at: **Belgard.com/GHseal** and **Belgard.com/Warranty**



BELGARD®

Sierra Fontana, An Oldcastle® Company

10714 Poplar Ave | Fontana, CA 92337 909.355.6422 | Belgard.com

© Copyright 2017 Oldcastle. All Rights Reserved. BEL16-345

